

# One Calgary: Telling the service story online





# **Online strategy**

### **Show value**

Citizens are aware of the value and balance of services The City provides.

### Collect feedback

Citizens can easily provide feedback about the budget.

### Be transparent

Provide easy-to-understand information.



# Implementation



## Strategy pages

Telling our service value story

Home Our culture Our leadership Our strategy One Calgary Our services Our finances Plans and Budgets 2019 -2022



Our strategy

We're working together to make citizens' lives better, every day. We're focusing on what's important to you, improving how we do business, and ensuring we plan for our future to build a strong, resilient Calgary.

Calgary: a great place to make a living, a great place to make a life"



PFC2019-0196 **ATTACHMENT 1** 



Making life better, every day."

## Citizen priorities





### A prosperous city.

We attract talent, have opportunities for all and we're the best place to do business in Canada.

Affordable housing: we're planning and providing housing options that are accessible and economical to ensure all Calgarians have a home.

### **Priority**

Practical examples

# A city of **safe** and **inspiring** neighbourhoods.

We're a safe, mixed and inclusive city with equal public investments in each community.

New community emergency services we're building new fire stations to keep our communities safe





A city that **moves**.

# **Calgary**



Tax breakdown by service line

### Get your tax breakdown

Do you want to know how your property tax dollars are being spent?

Enter your 2019 property taxes below and get a breakdown for how they were used.

You can find your annual property tax on your property bill (mailed out at the end of May) shown as the "Current Taxes" line.



My 2019 property tax amount

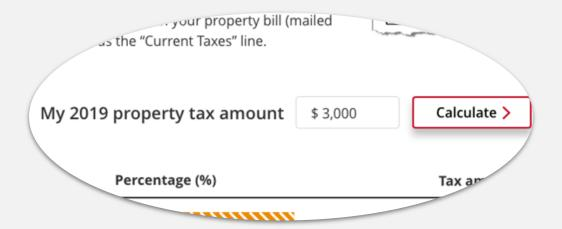
\$ 3,000

Calculate >

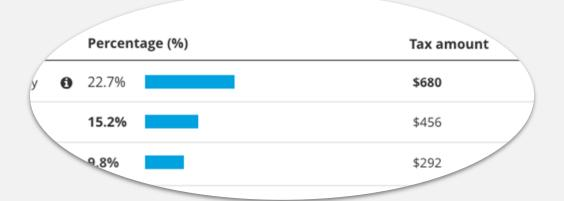
Provincial property tax	Percentage (%)		Tax amount	Breakdown
Provincial Property Tax 🐧	38%	mmmm	\$1170	
Program and services	Percentage (%)		Tax amount	Breakdown
Bylaws and Public Safety <b>1</b>	22.7%		\$680	Details 🔨
Transportation <b>1</b>	15.2%		\$456	<u>Details</u> <b>∨</b>
Enabling services 1	9.8%		\$292	<u>Details</u> <b>∨</b>
Parks, recreation and culture	6.1%	-	\$198	<u>Details</u> ✓
Social programs 🐧	1.8%	•	\$58	<u>Details</u> <b>∨</b>
Environment <b>1</b>	1.4%	•	\$42	<u>Details</u> <b>∨</b>
Building, planning	1 2%		\$35	Details 🗸



Users enter their property taxes

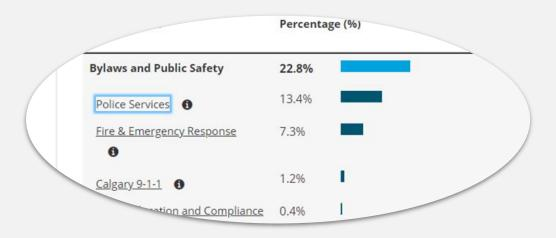


They can see how much of their tax bill goes to each service





Categories open to reveal service lines



Users can click on a service line to see its budget and related web pages







**OUR ORGANIZATION** 

Home Our culture

Our leadership

One Calgary

Our strategy

Our services Our finances

# Service line pages

Popular related web pages

Service performance and cost information



#### **Back to Our Services**

#### Service description

Public Transit provides a network of train and bus transportation for citizens and visitors to get from place to place safely, reliably and affordably. We have rapid transit service by bus and C-Train, local bus routes and a support system that keeps customers safe, comfortable and informed.

#### Most requested services

Bus Rapid Transit (BRT) Green Line - Map Calgary Transit App Plan a Trip Careers Schedules & Maps

Fares & Passes

#### Service performance

Projected ridership

104M

in 2018

**Customer satisfaction** 

87%

On-time arrival reliability

87%

Operating cost

#### Service cost

2019 Operating budget

2019 Capital budget \$299M

\$4.10

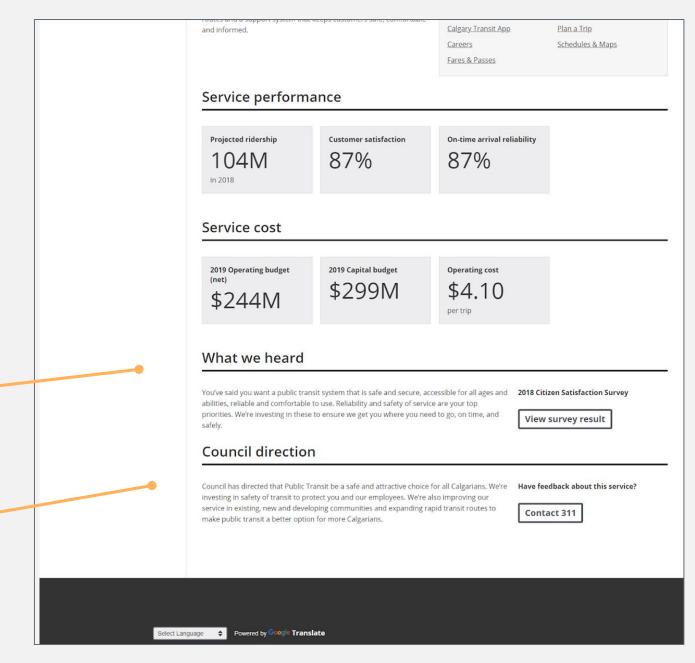
\$244M



# Service line pages

Citizen survey summary

Council's direction for the service





# Results



2,719
Tax breakdowns provided

37,332
Service line page views

89%
Of visitors clicked on a service page