

IP2023-1175 ATTACHMENT 2

BYLAW NUMBER 56M2023

BEING A BYLAW OF THE CITY OF CALGARY TO DESIGNATE THE STEWART LIVERY STABLE AS A MUNICIPAL HISTORIC RESOURCE

WHEREAS the <u>Historical Resources Act</u>, R.S.A. 2000 c. H-9, as amended (the "Act") permits The City of Calgary Council ("City Council") to designate any historic resource within the municipality whose preservation City Council considers to be in the public interest together with any specified land in or on which it is located, as a Municipal Historic Resource;

AND WHEREAS the owners of the Stewart Livery Stable have been given sixty (60) days written notice of the intention to pass this Bylaw in accordance with the *Act*;

NOW THEREFORE THE COUNCIL OF THE CITY OF CALGARY ENACTS AS FOLLOWS:

SHORT TITLE

1. This Bylaw may be cited as "City of Calgary Bylaw to Designate the Stewart Livery Stable as a Municipal Historic Resource".

BUILDING AND LAND DESIGNATED AS A MUNICIPAL HISTORIC RESOURCE

- 2. The building known as the Stewart Livery Stable, located at 806 14 ST SE, and the land on which the building is located being legally described as PLAN A3 BLOCK 14 LOTS 28 AND 29 AND THE NORTH WESTERLY 16.5 FEET OF LOT 30, as shown in the attached Schedule "A", are hereby designated as a Municipal Historic Resource.
- 3. The specific elements of the Historic Resource possessing heritage value are hereafter referred to as the Regulated Portions (the "Regulated Portions"). The Regulated Portions are identified in the attached Schedule "B".

PERMITTED REPAIRS AND REHABILITATION

- 4. a) The Regulated Portions of the Historic Resource, as described or identified in Schedule "B" shall not be removed, destroyed, disturbed, altered, rehabilitated, repaired or otherwise permanently changed, other than for routine preservation and maintenance work, without prior written approval from City Council, or the person appointed by City Council as the Approving Authority for the purposes of administration of Section 26 of the Act. Any alteration, rehabilitation, repair or change to the Regulated Portions must be in accordance with the terms of the Parks Canada 2010 publication <u>Standards and Guidelines for the Conservation of Historic Places in Canada</u>, (the "Standards and Guidelines"), as referenced and summarized in the attached Schedule "C".
 - b) All portions of the Historic Resource, which are not described or identified as a Regulated Portion in Schedule "B" are hereby known as the Non-regulated Portions (the "Non-regulated Portions"). The Non-regulated Portions are not subject to the *Standards and Guidelines* and may be rehabilitated, altered or repaired, provided that such rehabilitation,



alteration, and repair does not negatively impact the Regulated Portions or adversely affect the historical, contextual or landmark character of the property, and that all other permits required to do such work have been obtained.

COMPENSATION

5. No compensation pursuant to Section 28 of the Act is owing.

EXECUTION OF DOCUMENTS

6. Any employees of The City of Calgary who exercise land use and heritage planning powers and duties are hereby authorized to execute such documents as may be necessary to give effect to this Bylaw.

SCHEDULES

7. The schedules to this Bylaw form a part	of it.	
3. This Bylaw comes into force on the day	it was passed.	
READ A FIRST TIME ON		
READ A SECOND TIME ON		
READ A THIRD TIME ON		
	MAYOR	
	SIGNED ON	
	CITY CLERK	

SIGNED ON



SCHEDULE "A"



806 14 ST SE





SCHEDULE "B"

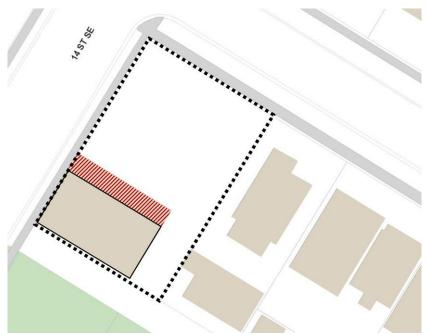
REGULATED PORTIONS

1.0 Context, Orientation and Placement

The following elements are regulated:

a) The building's existing location and placement on the property (attached Schedule "A" and Image 1.1).

Note: shed-roof addition indicated in red hatching is not a Regulated Portion.



(Image 1.1: Building orientation and placement on parcel)

2.0 West Facade

The following elements are regulated:

- a) The west wood-frame wall with drop-and-bevelled wood siding in the original portion of the building (Image 2.1);
- b) The existing fenestration, and window and door surrounds in the original portion of the building (Images 2.1-2.3);
- c) The doors in the original portion of the building: single wood door, central wood double-doors and hardware (Images 2.1-2.2).

Note: Shed-roof addition is not a Regulated Portion (Images 1.1 & 2.1).

PROPOSED

BYLAW NUMBER 56M2023



(Image 2.1: West façade; shed-roof addition indicated in red shading and outlined in white dashdotted line is not regulated)



Image 2.2: Central wood double-doors and hardware



Image 2.3: Single wood door

3.0 South Facade


The following elements are regulated:

- The south wood-frame wall with drop-and-bevelled wood siding (Images 3.1-3.2);
- The second-storey fenestration consisting of one wood door, one closed-in window opening (Images 3.1-3.2).

Note: Fenestration and existing windows on the first storey as outlined in dotted lines are not Regulated Portions (Images 3.1-3.2).

PROPOSED

BYLAW NUMBER 56M2023



(Image 3.1: Southwest oblique view; fenestration and existing windows on the first story as outlined in dotted lines are not regulated)



(Image 3.2: South façade; fenestration and existing windows on the first story as outlined in dotted lines are not regulated)

4.0 East Facade


The following elements are regulated:

- a) The east wood-frame wall with drop-and-bevelled wood siding (Image 4.1);
- b) The second-storey fenestration consisting of two window openings; wood window surrounds (Image 4.1).

PROPOSED

BYLAW NUMBER 56M2023

Note: Area as outlined in dotted lines and shed-roof addition are not Regulated Portions (Image 4.1).



(Image 4.1: Southeast oblique view; shed-roof addition indicated in red shading and outlined in white dash-dotted line is not regulated)

5.0 North Facade

The following elements are regulated:

a) The wood-frame wall with drop-and-bevelled wood siding (Image 5.1).

Note: Shed-roof addition is not a Regulated Portion.



(Image 5.1: North façade; shed-roof addition indicated in red shading and outlined in white dash-dotted line is not regulated)



6.0 Structure, Form, Scale, Massing and Roof

The following elements are regulated:

- a) The two-and-one-half-storey wood-frame structure and its form with a rectangular plan (Images 1.1, 2.1, 3.1-3.2, and 4.1); and
- b) The dual-pitch gambrel roof with boxed cornices and wood plank soffits (Images 1.1, 2.1, 3.1-3.2, and 4.1).



SCHEDULE "C"

The primary purpose of the *Standards and Guidelines* is to provide guidance to achieve sound conservation practice. They are used to assess proposed changes to designated Municipal Historical Resources and form the basis for review and assessment for the approved rehabilitation program.

The Standards and Guidelines were developed by Parks Canada and were formally adopted by The City of Calgary in 2005. They provide a philosophical consistency for project work; and while neither technical nor case-specific, they provide the framework for making essential decisions about those features of a historic place, which should be maintained and cannot be altered.

The *Standards* listed below and the referenced *Guidelines* shall apply to the Regulated Portions and any rehabilitation or maintenance work undertaken with respect to them at any time.

The Standards

Definitions of the terms in italics below are set forth in the Introduction of the *Standards and Guidelines*. In the event of a conflict between the italicized terms below and those in the *Standards and Guidelines*, the latter shall take precedence. The Standards are not presented in a sequential or hierarchical order, and as such, equal consideration should be given to each. All Standards for any given type of treatment must therefore be applied simultaneously to a project.

General Standards (all projects)

- 1. Conserve the *heritage value* of a *historic place*. Do not remove, replace, or substantially alter its intact or repairable *character-defining elements*. Do not move a part of a *historic place* if its current location is a *character-defining element*.
- 2. Conserve changes to a *historic place* which, over time, have become *character-defining elements* in their own right.
- 3. Conserve heritage value by adopting an approach calling for minimal intervention.
- 4. Recognize each *historic place* as a physical record of its time, place and use. Do not create a false sense of historical development by adding elements from other *historic places* or other properties or by combining features of the same property that never coexisted.
- 5. Find a use for a *historic place* that requires minimal or no change to its *character defining elements*.
- 6. Protect and, if necessary, stabilize a *historic place* until any subsequent *intervention* is undertaken. Protect and preserve archaeological resources in place. Where there is potential for disturbance of archaeological resources, take mitigation measures to limit damage and loss of information.
- 7. Evaluate the existing condition of *character-defining elements* to determine the appropriate *intervention* needed. Use the gentlest means possible for any *intervention*. Respect *heritage value* when undertaking an *intervention*.
- 8. Maintain *character-defining elements* on an ongoing basis. Repair *character-defining elements* by reinforcing their materials using recognized conservation methods. Replace in kind any



- extensively deteriorated or missing parts of *character-defining elements*, where there are surviving prototypes.
- 9. Make any *intervention* needed to preserve *character-defining elements* physically and visually compatible and identifiable upon close inspection and document any *intervention* for future reference.

Additional Standards Relating to Rehabilitation

- 10. Repair rather than replace *character-defining elements*. Where *character-defining elements* are too severely deteriorated to repair, and where sufficient physical evidence exists, replace them with new elements that match the forms, materials and detailing of sound versions of the same elements. Where there is insufficient physical evidence, make the form, material and detailing of the new elements compatible with the character of the *historic place*.
- 11. Conserve the *heritage value* and *character-defining elements* when creating any new additions to a *historic place* or any related new construction. Make the new work physically and visually compatible with, subordinate to and distinguishable from the *historic place*.
- 12. Create any new additions or related new construction so that the essential form and integrity of a *historic place* will not be impaired if the new work is removed in the future.

Additional Standards Relating to Restoration

- 13. Repair rather than replace *character-defining elements* from the restoration period. Where *character-defining elements* are too severely deteriorated to repair and where sufficient physical evidence exists, replace them with new elements that match the forms, materials and detailing of sound versions of the same elements.
- 14. Replace missing features from the restoration period with new features whose forms, materials and detailing are based on sufficient physical, documentary and/or oral evidence.

Guidelines

The full text of the *Standards and Guidelines* is available online through <u>www.historicplaces.ca</u>, or from:

Parks Canada National Office 25 Eddy Street Gatineau, Quebec K1A 0M5