Attachment 6 - 2020 Financial Report on the Position of the Pension Plans

Funded Status - \$ thousands

	Multi-Employer Pension Plans Actuarial Funded Position				
Pension Plan	Local Authorities Pension Plan (LAPP)	Special Forces Pension Plan (SFPP)			
Valuation Date	2019 Dec 31	2019 Dec 31			
Next Valuation Date (not later than)	2022 Dec 31	2022 Dec 31			
Assets	\$49,193,800	\$3,331,500			
Liabilities	\$50,137,400	\$3,580,500			
Unfunded Liability/ (Excess Assets)	\$943,600	\$249,000			
Going Concern Funded Ratio	98.1%	93.0%			

Refer to graphs on page 4

City employees are members of the multi-employer plans, LAPP or SFPP. The plans are funded through a combination of the contributions paid by members and The City and the investment returns earned on the assets of the plan.

An actuarial valuation is performed at least every three years to determine the financial position of the pension plan and the future contributions rates needed to ensure the long-term funding of the plans indefinitely. The funded ratio compares the value of the plan assets to plan liabilities while a plan is ongoing. An unfunded liability exists when the actuarial valuation determines the plan's liabilities exceed the plan's assets.

Due to the multi-employer nature of LAPP and SFPP, information is not available to determine The City's portion of the plans' obligations and assets. However, given that LAPP and SFPP have unfunded liabilities, an inherent unrecorded liability amount is attributable indirectly to The City and the plan participants.

Both LAPP and SFPP Boards have had long-term funding strategies in place for some time and over the past ten years the average funded ratio of the Plans have improved significantly. Plan deficiencies are resolved by a combination of elements: increased future employee and employer contributions, increased investment returns and interest rates, and management or amendment of future liabilities.

^{*} The going concern funded status of SFPP as of 2019 December 31 was 93.00% (2018 – 92.4%) based on the minimum level of indexing at 30% of CPI for post-2000 service.

Funded Status - \$ thousands (continued)

City Sponsored Pension Plans Actuarial Funded Position						
Pension Plan	Supplementary Pension Plan (SPP) (100%)	Firefighters Supplementary Pension Plan (FSPP) (100%)	Elected Officials Pension Plan (EOPP)			
Valuation Date	2019 Dec 31	2018 Dec 31	2018 Dec 31			
Next Valuation						
Date (not later than)	2022 Dec 31	2021 Dec 31	2021 Dec 31			
Assets	sets \$61,944		\$13,982			
Liabilities	\$55,949	\$185,026	\$10,443			
Unfunded						
Liability/ (Excess Assets)	(\$5,995)	(\$3,650)	(\$3,539)			
Going Concern	(, , , , , , , , , , , , , , , , , , ,	\ . , , = = 1 /	. , ,			
Funded Ratio	110.72%	102.00%	133.88%			

Refer to graphs on page 4

The SPP, FSPP and EOPP are registered pension plans that are funded through a combination of the contributions paid by members and The City and the investment returns earned on the assets of the plan.

Each plan holds its assets in an external trust fund solely for the members of the plan.

An actuarial valuation is performed at least every three years to determine the financial position of the plans and the future contributions rates needed to ensure the long-term funding and sustainability of the plans. The funded ratio compares the value of the plan assets to plan liabilities while a plan is ongoing.

The City and the members of SPP and FSPP share the cost of future service and future unfunded liabilities 55% by The City and 45% by the plan members. The EOPP is funded by members contributing a fixed rate of earnings and The City providing the balance of the funding.

Funded Status - \$ thousands (continued)

City Sponsored Pension Plans Accounting Funded Position							
Pension Plan	Supplementary Pension Plan (SPP) (55%)	Firefighters Supplementary Pension Plan (FSPP) (55%)	Elected Officials Pension Plan (EOPP)	Police Supplementary Pension Plan (PSPP)	Active Non- Registered Pension Arrangements (Note 1)	Inactive Non- Registered Pension Arrangements	
Valuation Date	2020 Dec 31	2020 Dec 31	2020 Dec 31	2020 Dec 31	2020 Dec 31	2020 Dec 31	
Assets	\$36,004	\$117,183	\$16,985	-	-	-	
Benefit Obligation	\$50,199	\$176,580	\$15,585	\$1,562	\$46,778	\$10,105	
Deficiency/ (Surplus)	\$14,196	\$59,397	(\$1,401)	\$1,562	\$46,778	\$10,105	
Unrecognized Experience Gains/(Losses)	(\$8,711)	(\$11,966)	\$984	_	(\$15,680)	_	
Liability/(Asset)	\$5,484	\$47,431	(\$416)	\$1,562	\$31,079	\$10,105	

The City has full responsibility for funding the PSPP and the non-registered pension arrangements as the benefit payments become due. There is no legislated requirement to pre-fund these plans through external trusts and there are no member contributions. A valuation is performed annually for financial statement purposes. Information can be found in The City's Annual Report, Employee Benefit Obligation note.

Note 1: Non-Registered Pension Arrangements with active members include OCPP and PCDOPP

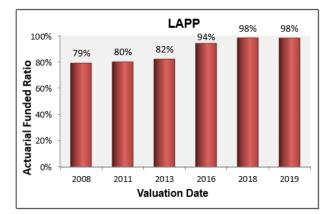
Note 2: Non-Registered Pension Arrangements with no active members include FCDOPP, EOSP, EPP and Contracts

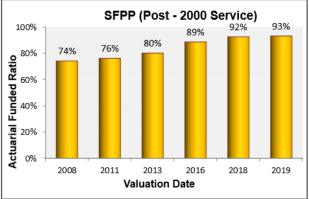
The unrecognized experience gains and losses are recognized as a liability over the expected average remaining service life of the active members. The PSPP is a closed plan and will terminate when the final pension payment is made. As such any actuarial gains or losses are fully recognized in the year they arise.

Sufficient funds are held within The City's investments to cover the unrecognized experience as determined by the most recent valuation for accounting purposes.

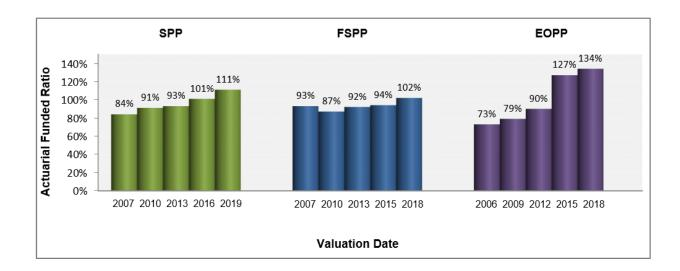
Funded Status (continued)

Actuarial Funded Ratio of Multi-Employer Pension Plans





Actuarial Funded Ratio of The City Sponsored Pension Plans



2020 Contributions - \$ thousands

Multi-Employer Pension Plans						
Pension Plan	Local Authorities Pension Plan (LAPP)	Special Forces Pension Plan (SFPP)				
City Contributions	\$133,829	\$36,729				
Member Contributions	\$120,807	\$33,736				
Contribution Remittance Cycle	Bi-weekly	Bi-weekly				
Effective Date of Contribution Rates	2019 Jan 1	2010 July 1				
Member Contribution Rate	8.39% up to YMPE 12.84% over YMPE & up to Annual Salary Cap	13.45% up to Annual Salary Cap				
City Contribution Rate	9.39% up to YMPE 13.84% over YMPE & up to Annual Salary Cap	14.55% up to Annual Salary Cap				
2020 YMPE	\$58,700	\$58,700				
2020 Annual Salary Cap	\$172,221	\$172,221				

Refer to graphs on page 8

The contributions are made in accordance with the terms of the LAPP and SFPP plan texts and the most recent actuarial valuation report. The City's contributes 1% of pay more than members for LAPP, and 1.1% more for SFPP. Local government also contributes an additional 1.25% to SFPP.

2020 Contributions - \$ thousands (continued)

City Sponsored Pension Plans							
Pension Plan	Supplementary Pension Plan (SPP)	Firefighters Supplementary Pension Plan (FSPP)	Elected Officials Pension Plan (EOPP)	Police Supplementary Pension Plan (PSPP)	Active Non- Registered Pension Arrangements	Inactive Non- Registered Pension Arrangements	
City Contributions	\$3,031	\$4,588	\$281	\$167	\$4,891	\$547	
Member Contributions	\$2,436	\$3,843	\$136	N/A	N/A	N/A	
Pension Payments	\$ 642	\$ 8,864	\$460	\$167	\$1,482	\$547	
Member Refunds	\$ 3,936	\$ 2,013	\$ 0	\$ 0	\$3,409	\$0	
Contribution Remittance Cycle	Monthly	Bi-weekly	Monthly	N/A	N/A	N/A	
Effective Date of Contribution Rates	2017 Sept 04	2019 Oct 1	2016 Jan 1	N/A	N/A	N/A	
Member Contribution Rates	2.35% Up to Annual Salary Cap	2.32% Up to Annual Salary Cap	9.00% Up to Annual Salary Cap	N/A	N/A	N/A	
City Contribution Rates	2.92% Up to Annual Salary Cap	2.83% Up to Annual Salary Cap	18.64% Up to Annual Salary Cap	N/A	N/A	N/A	
2020 Annual Salary Cap	\$154,611	\$172,221	\$154,611				

Refer to graphs on page 8

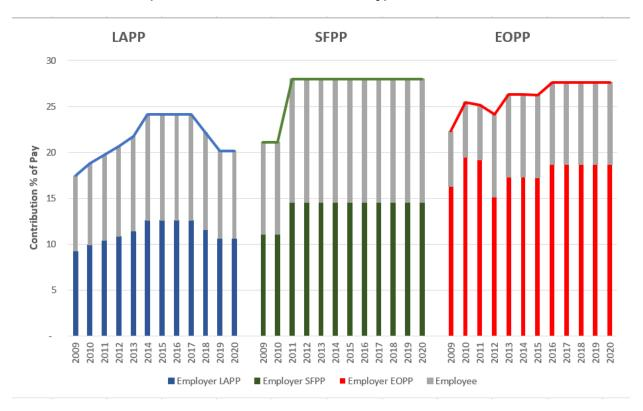
Note 1: The contributions are made in accordance with the terms of the plan texts and the most recent actuarial valuation report as follows:

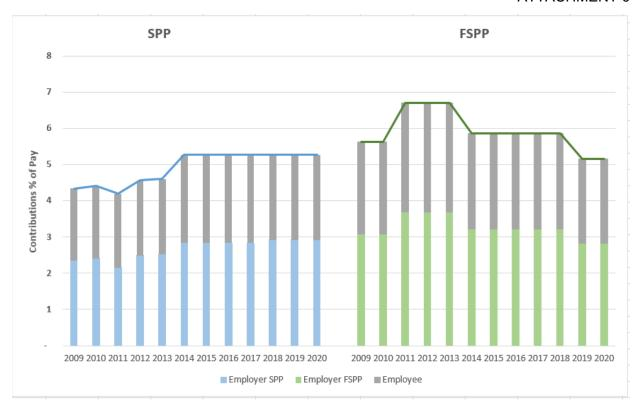
- SPP & FSPP: the current service costs and going concern unfunded liabilities are shared 45% by the members and 55% by The City.
- EOPP: members contribute a fixed rate of earnings with The City providing the balance of the funding.

- **Note 2:** The City has full responsibility for funding the PSPP as the benefit payments become due. The PSPP is a closed plan and will terminate when the final pension payment is made.
- **Note 3**: The City Contributions for Non-Registered Pension Arrangements are comprised of the actual Pension Payments and Member lump-sum Refunds in lieu of a monthly pension.
- **Note 4:** The City has full responsibility for funding the Non-Registered Pension Arrangements as the payments become due. There is no legislated requirement to pre-fund these plans and there are no member contributions
- Note 5: Non-Registered Pension Arrangements with active members include OCPP and PCDOPP
- **Note 6:** Non-Registered Pension Arrangements with no active members include FCDOPP, EOSP, EPP and Contracts
- **Note 7:** SPP contribution rates will be changing to 2.37% Employee, 2.90% Employer as of Jan 1st, 2021

2020 Contributions (continued)

Contribution Rates (combined members and The City)





Investment Returns (net of fees) as of 2020 December 31

Investment Returns (annualized)	LAPP	SFPP	SPP	FSPP	EOPP	PSPP (Note 1)	Non- Registered Pension Arrangements (Note 1)
1 Year	4.5%	4.52%	11.26%	7.53%	11.27%	N/A	N/A
3 Year	6.1%	6.07%	8.99%	6.67%	8.99%	N/A	N/A
4 Year	7.1%	7.26%	9.45%	7.54%	9.46%	N/A	N/A

Note 1: Sufficient funds are held within The City's investments to cover the obligations of the PSPP and non-registered pension arrangements as determined by the most recent valuation for accounting purpose and as reported in The City's financial statements.

PFC2021-0782 ATTACHMENT 6

