



MATTHEW HEFFERNAN

Board Chair



BOB SARTOR

President & CEO





The Calgary Airport Authority: Overview

We are governed by a community-based board of directors which are appointed by four organizations









Our Revenue

Our revenue is generated through three diversified streams



Aeronautical

34%



Non-aeronautical

34%

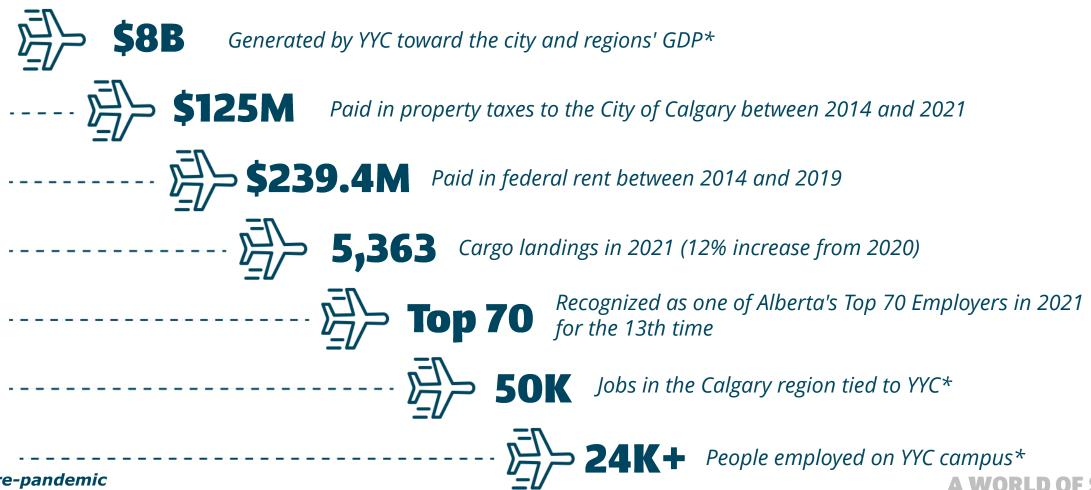


Airport improvement fees

32%



Economic Impact











Carmelle Hunka

Vice President, People, Risk & General Counsel

Chris Miles

Vice President, Operations & Infrastructure

Rob Palmer

Vice President, Commercial, Strategy & Chief Financial Officer

Bob Sartor

President & CEO



Strategic Overview



Develop Our People



Deliver a
Remarkable
Guest
Experience



Drive Value to Airline Partners



Diversify and Grow Our Revenue Streams



Build On a Strong Foundation



Operations Overview



One of the Largest Airports in Canada

- Served ~18 million passengers in 2019
- YYC had the highest domestic passenger % of the major airports in Canada (70% in 2019)



WestJet Headquarters

Home to Canada's second largest air carrier and YYC's largest customer



Global Connection

Primary gateway with over **88 non-stop destinations** in **2019** including cities throughout Canada, the United States, Europe, Central America, and Asia



Lowest Cost Airport

YYC had **the lowest cost per passenger** among Tier 1 airports in Canada in 2020 (\$24.85/E&D Passenger) and second lowest in 2019 (\$9.96/E&D Passenger)



Connecting Flights

YYC had the **highest percentage of connecting flights** in Canada, 41% in 2019, and is one of the top connecting airports in the world



Cargo Hub

Handled 75% of Alberta's air cargo shipments in 2021

Source: OAG Aviation Worldwide Limited; CAA Internal Data; Canadian Airports' Information Sharing Statistics Reports













MAKING THE BEST USE OF AIRPORT SPACE



CONTRIBUTING TO THE ECONOMIC RECOVERY OF ALBERTA







RESPONSIBLE DEBT MANAGEMENT FOR LONG TERM SUSTAINABILITY



A WORLD OF STORIES 14



2021 FINANCIALS



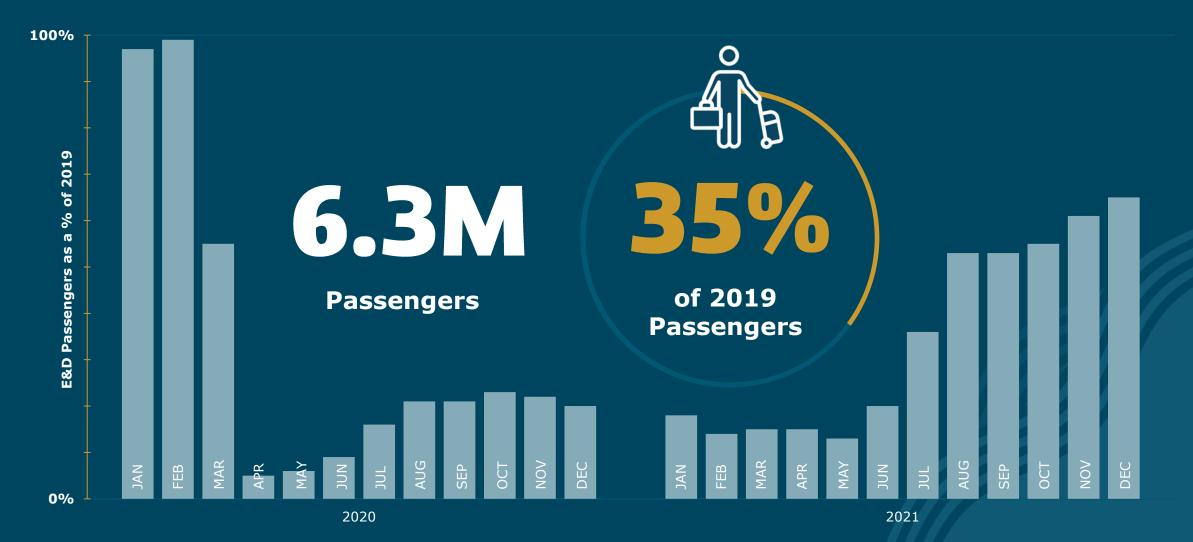








PASSENGERS | 2021





LEADER IN CONNECTING FLIGHTS - 2021







76Nonstop
Destinations



11
Airline
Partners



101
Daily
Departures

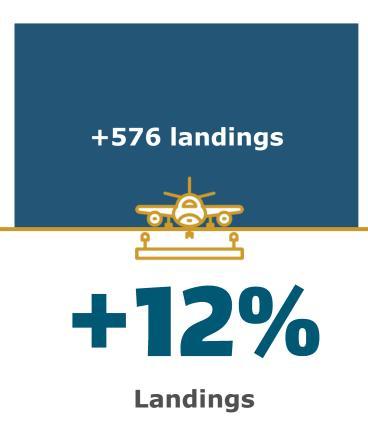
Connecting flight percentage for YYC based on 12 months ending Dec. 31, 2021

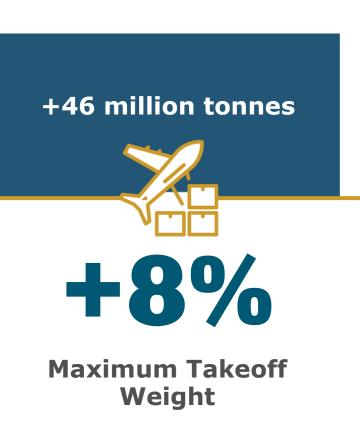
Percentages based on 12 months ending Sept. 30, 2021



CARGO 2021 VS. 2020 Year-over-year growth











SPRINGBANK YBW



139,021

Total Aircraft Movements



2022-2026 SUSTAINABLE DEVELOPMENT GOALS



Climate action

Associated UN SDGs:



Climate Action



Affordable & clean energy



Materials & resource management

Associated UN SDGs:



Responsible consumption & production



Industry, innovation & infrastructure



Land & ecosystem management

Associated UN SDGs:



Life on land



Sustainable cities & communities



Healthy people & strong communities

Associated UN SDGs:



Good health & wellbeing



Sustainable cities & communities



Protecting our water

Associated UN SDGs:



Life below water



Clean water & sanitation



Supporting actions

Associated UN SDGs:




Partnerships for the goals



Peace, justice & strong institutions



PASSENGER FORECAST IN MILLIONS







LEADERSHIP TRANSITION

A STRONG FUTURE FOR YYC









A World of Stories





