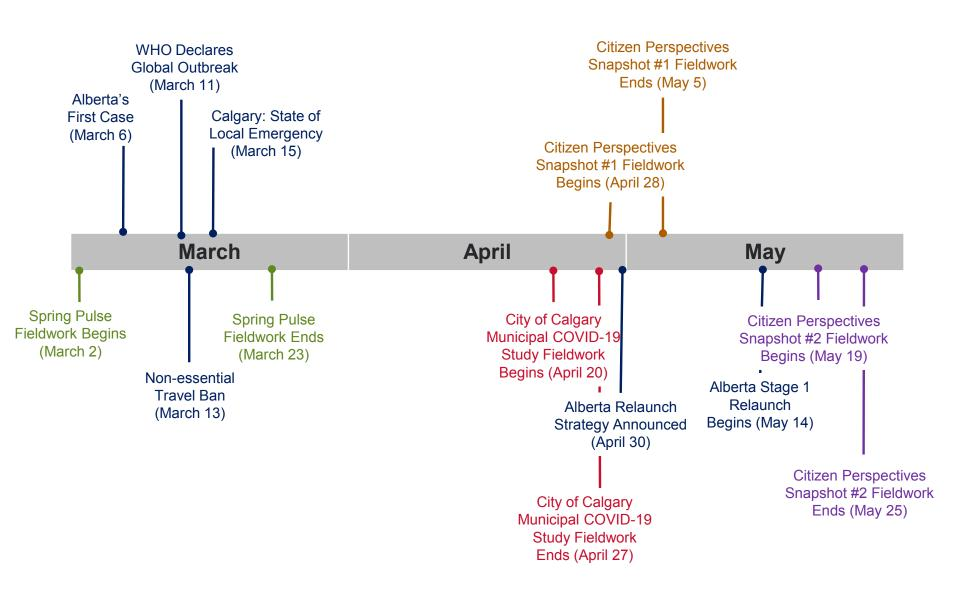



C2020-0632 Spring 2020 Citizen Research Results Council Presentation
Combined Meeting of Council
2020 June 15





Research Timelines



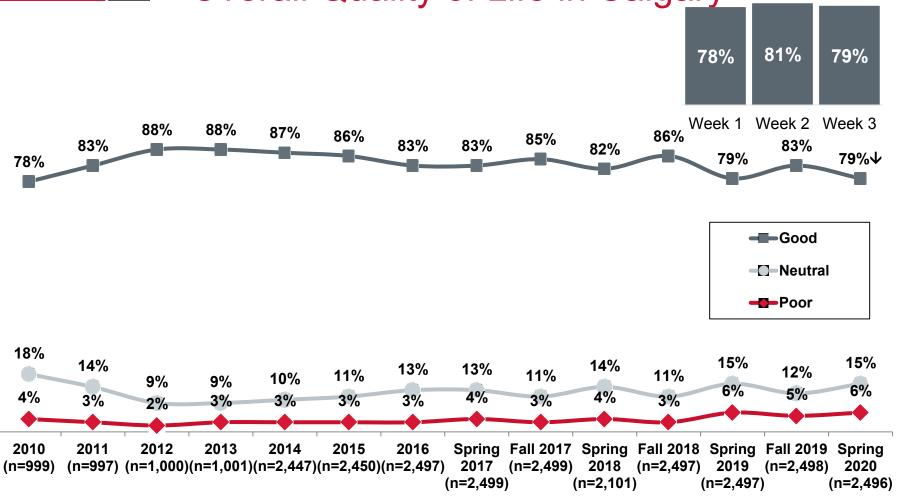


City Performance & Reputation



C2020-0632 ATTACHMENT 5 Spring 2020





On a scale of "1" to "10" where "1" represents "very poor" and "10" represents "very good," how would you rate the overall quality of life in the city of Calgary today?

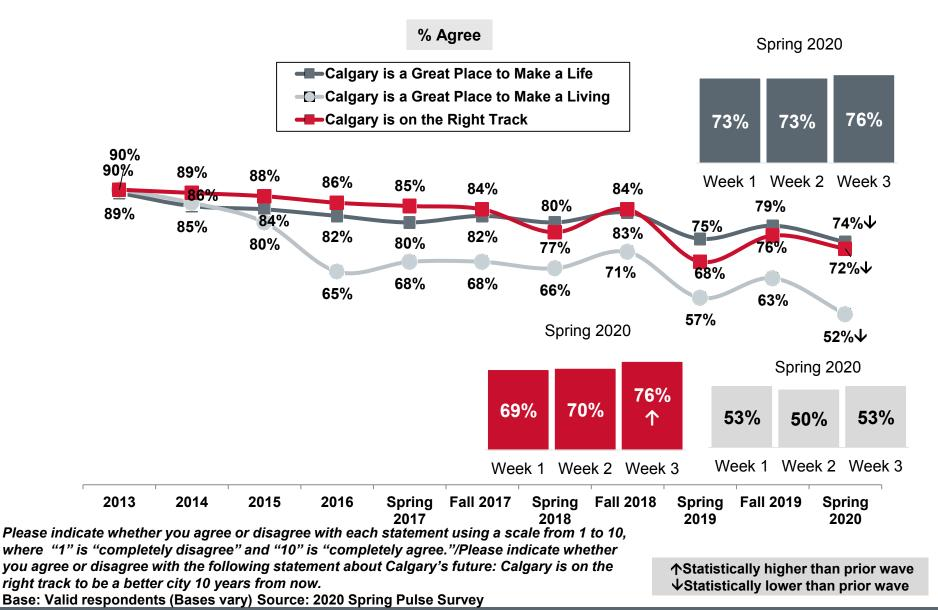
Base: Valid respondents

Source: 2020 Spring Pulse Survey

↑Statistically higher than prior wave ↓Statistically lower than prior wave



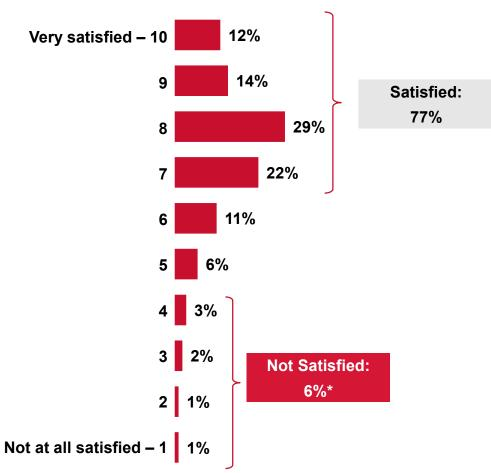
Great Place to Make a Life/Living

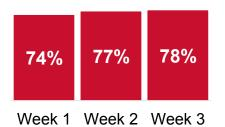




City Programs and Services

Spring 2020





Satisfied:

Spring 2020: 77%↑
Fall 2019: 74%
Spring 2019: 73%
Fall 2018: 77%
Spring 2018: 76%
Fall 2017: 79%
Spring 2017: 76%

On a scale from "1" to "10" where "1" represents "not at all satisfied" and "10" represents "very satisfied," how satisfied are you with the overall level and quality of services and programs provided by The City of Calgary?

Base: Valid respondents (n=2,498) Source: 2020 Spring Pulse Survey

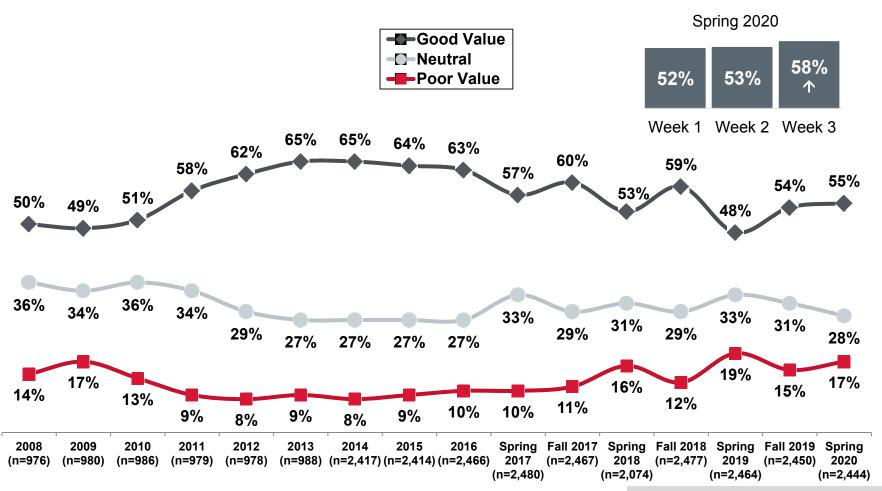
ISC: Unrestricted

*Rounding

↑Statistically higher than prior wave ↓Statistically lower than prior wave



Tracking Perceived Value of Taxes



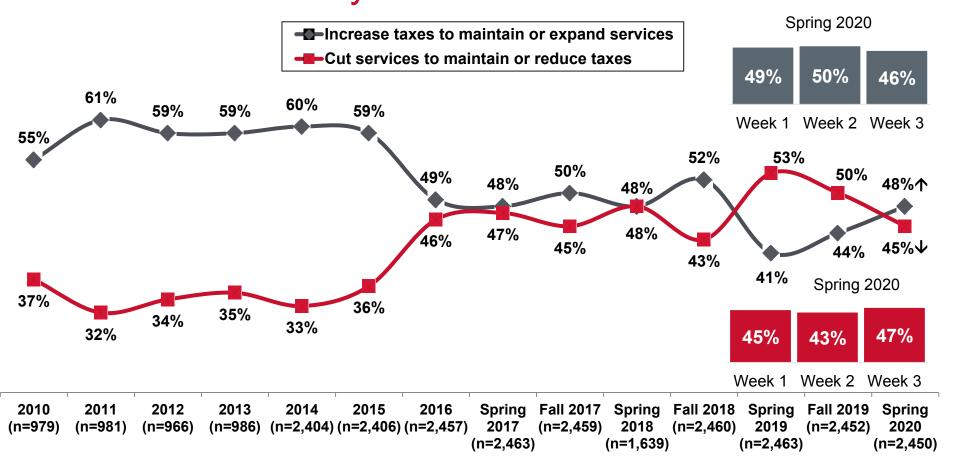
↑Statistically higher than prior wave ↓Statistically lower than prior wave

Your property tax dollars are divided between The City and the Province. In Calgary, approximately half of your property tax bill goes to The City to fund municipal services. Considering the services provided by The City, please rate the value you feel you receive from your municipal property tax dollars using a scale of 1 to 10 where "1" represents "very poor value" and "10" represents "very good value."

Base: Valid Respondents Source: 2020 Spring Pulse Survey



Balancing Taxation and Service Delivery Levels



Municipal property taxes are the primary way to pay for services and programs provided by The City of Calgary. Due to the increased cost of maintaining current service levels and infrastructure, The City must balance taxation and service delivery levels. To deal with this situation, which of the following four options would you most like The City to pursue?

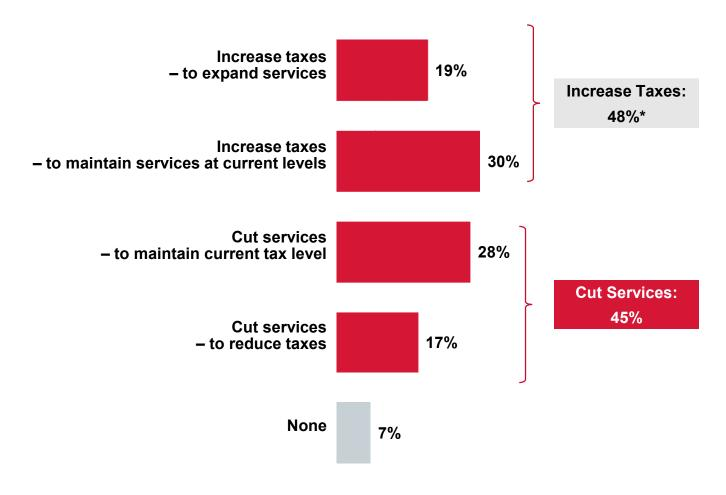
Base: Valid Respondents Source: 2020 Spring Pulse Survey

↑Statistically higher than prior wave ↓Statistically lower than prior wave

ISC: Unrestricted



Balancing Taxation and Service Delivery Levels



Municipal property taxes are the primary way to pay for services and programs provided by The City of Calgary. Due to the increased cost of maintaining current service levels and infrastructure, The City must balance taxation and service delivery levels. To deal with this situation, which of the following four options would you most like The City to pursue?

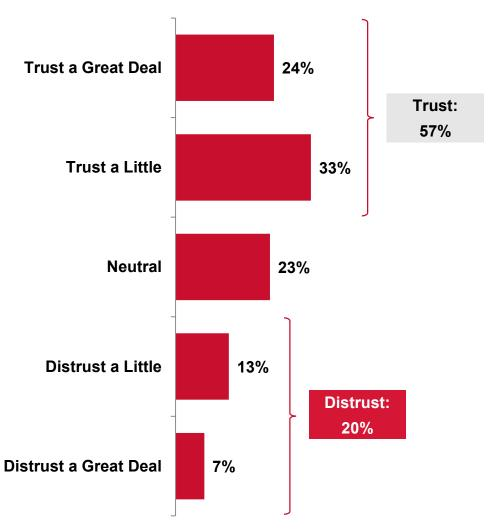
Base: Valid respondents (n=2,450)

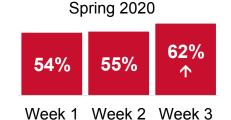
Source: 2020 Spring Pulse Survey

*Rounding



Trust: Spring Pulse Results





Spring 2020: 57% 个 Fall 2019: 52% **Spring 2019: 52%** Fall 2018: 60%

Trust:

Spring 2018: 60% Late Fall 2017: 62%

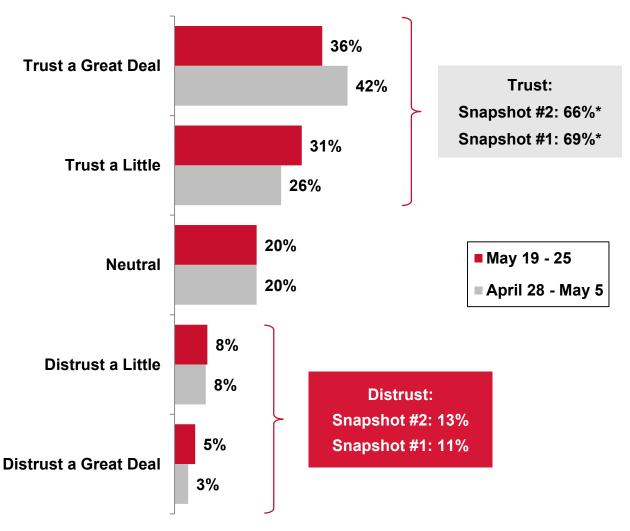
Again, taking into account all of the things which you think are important, how much do you trust or distrust The City of Calgary?

Base: Valid respondents (n=2,494) Source: 2020 Spring Pulse Survey

↑Statistically higher than prior wave ↓Statistically lower than prior wave



Trust: Citizen Perspectives Results



Taking into account all the things that you think are important about the COVID-19 response, how much do you trust or distrust The City of Calgary?

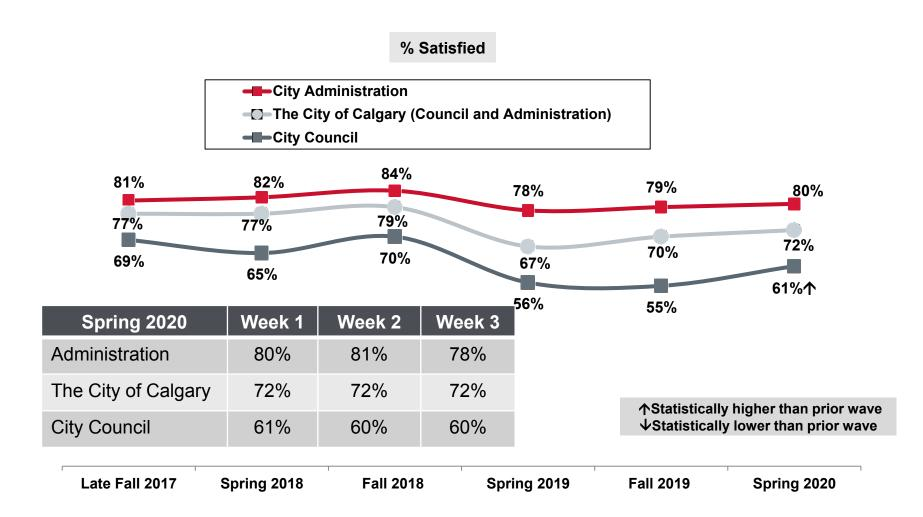
Base: All respondents (Snapshot #1:n=400, Snapshot #2: n=400)

Source: 2020 Citizen Perspectives COVID-19 Snapshot #1&2

*Rounding



Perceptions of City Performance



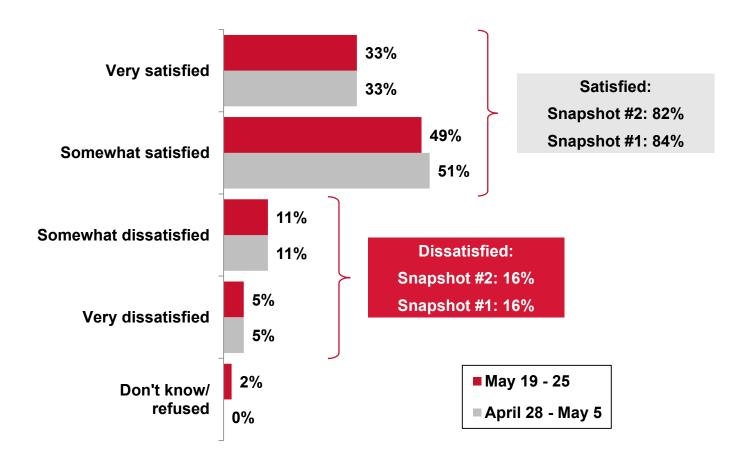
Taking everything into account, how satisfied or dissatisfied are you with the way [INSERT] is going about running our City? Base: Valid respondents (Bases vary)

Source: 2020 Spring Pulse Survey



City Performance: COVID-19

Satisfaction with The City's COVID-19 Response

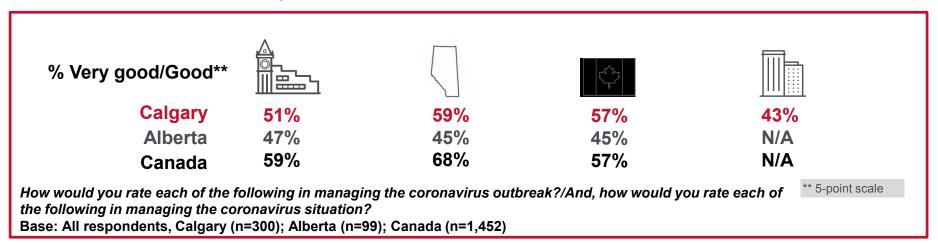


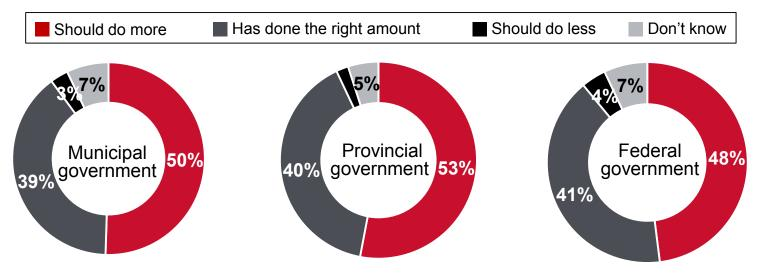
Overall, how satisfied are you with The City's COVID-19 response? Base: All respondents (Snapshot #1:n=400, Snapshot #2: n=400)

Source: 2020 Citizen Perspectives COVID-19 Snapshot #1&2



City Performance & Reputation





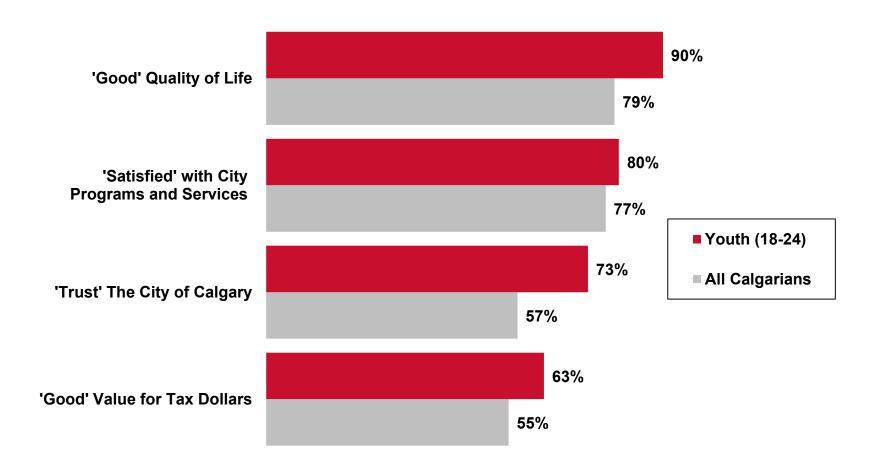
Do you believe that each level of government should do more, do less, or has done the right amount to limit the spread of coronavirus or COVID-19?

Base: All respondents, Calgary (n=300)


Source: City of Calgary Municipal COVID-19 Study - April 2020



2020 Spring Pulse Survey: Youth



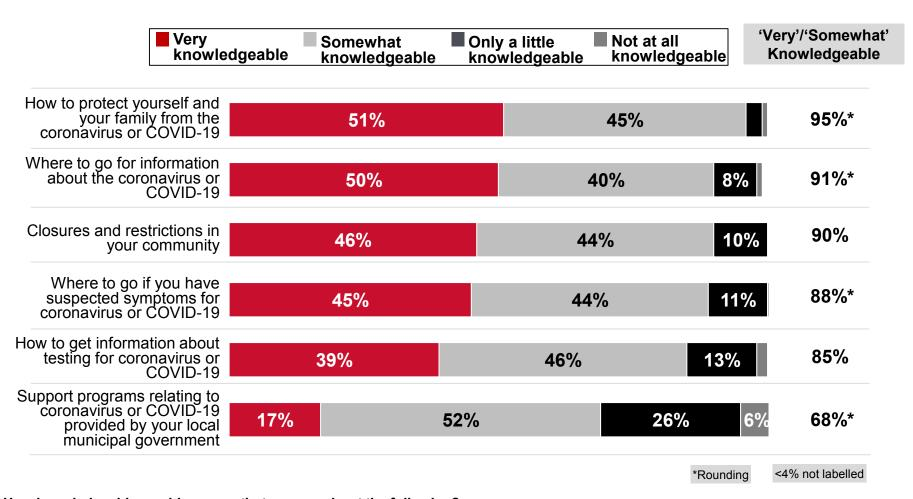
Base: Valid respondents (Bases vary) Source: 2020 Spring Pulse Survey



COVID-19 Awareness & Information



Knowledge & Awareness of COVID-19



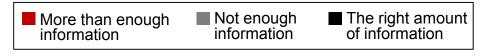
How knowledgeable would you say that you are about the following?

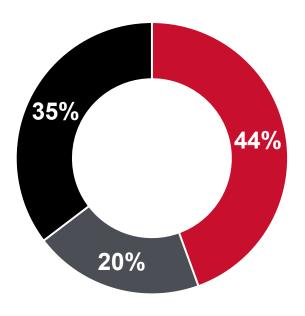
Base: All respondents, Calgary (n=300)

Source: City of Calgary Municipal COVID-19 Study - April 2020



Satisfaction with COVID-19 Information





Do you feel that you have enough, not enough, or the right amount of information about the coronavirus or COVID-19 situation in your local community?

"I'm confused by all the information out there about the Coronavirus or COVID-19"

30% agree

Base: Valid respondents (Bases vary)

Source: City of Calgary Municipal COVID-19 Study - April 2020





Satisfaction with COVID-19 Information C2020-0632 from The City & Information Needs

02	0/
OJ	70

Agree the information provided by The City has been clear

87% Agree they have enough information about what The City is doing to respond to COVID-19

76% Agree they have enough information about support available from The City to individuals

67% Agree they have enough information about support available from The City to businesses

Information Needs

Local Statistics / Information


21%

13% COVID-19 facts

9% Restrictions and reopening

6% Programs and support available

Source: 2020 Citizen Perspectives COVID-19 Snapshot #2; City of Calgary Municipal COVID-19 Study – April 2020



COVID-19 Personal Impacts & Concerns



COVID-19 Impacts to Day-to-Day Life ATTACHMENT 5

94%

35%

Calgarians are avoiding physical contact with others

Calgarians wearing a face mask in public in response to COVID-19

92%	or using disinfectant more frequently
92%	Calgarians report avoiding gatherings of more than five people
58%	Calgarians report confidence that most people in their community were taking physical distancing measures seriously
93%	Albertans report using their elbow when coughing or sneezing
83%	Albertans report they've stopped going out except to pick up necessities

Calgariane roport washing their hands

Employment Impacts

Reported Job/Income Loss due to Pandemic

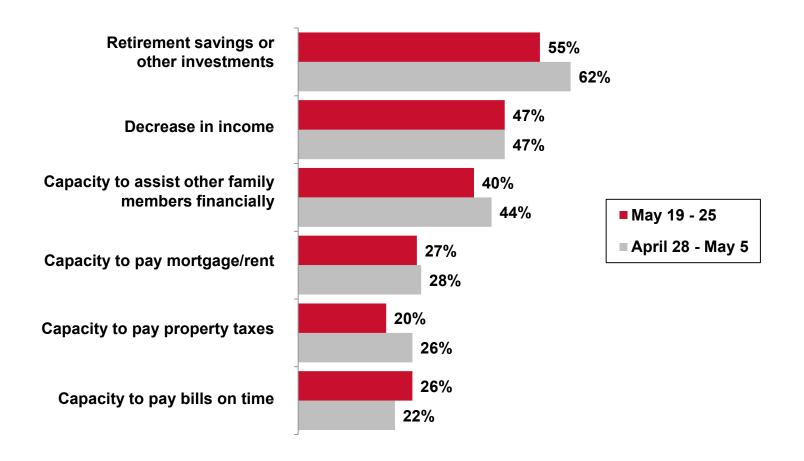
48%

39%	Working from home more
27%	Applying for financial support
26%	Working reduced hours
23%	Have been laid off

Source: City of Calgary Municipal COVID-19 Study – April 2020; Overview of COVID-19 Public Opinion Research – May 2020; 2020 Citizen Perspectives COVID-19 Snapshot #2




COVID-19 Negative Financial Impacts



At the moment, has the COVID-19 pandemic had a negative impact on you financially when it comes to the following:

Base: All respondents to whom each is applicable (Bases vary)

Source: 2020 Citizen Perspectives COVID-19 Snapshot #1&2



Looking Forward



Perceived Threat of COVID-19

90%

58%

Calgarians see COVID-19 as a major threat to Calgary's economy Calgarians see COVID-19 as a major threat to the health of Calgary's population

43%	Calgarians report COVID-19 poses a threat to day-to-day life in their community
30%	Calgarians feel COVID-19 is a major threat to their personal financial situation
26%	Calgarians indicate COVID-19 is a major threat to their mental health
25%	Calgarians indicate COVID-19 is a major threat to their physical health

Concern about Illness

Concerned about family and friends becoming ill

85%

64%	Concern for people in their own household becoming ill
-----	--

61% Concern for themselves becoming ill



Relaunch Strategy and Support for Mitigation Efforts

Alberta's Relaunch Strategy

Satisfied with Alberta's Relaunch Strategy

73%

13% Alberta's Relaunch Strategy is too slow

56% Alberta's Relaunch Strategy is just about right

28% Alberta's Relaunch Strategy is too fast

61%

33%

Calgarians support making people wear a mask or face covering in public Calgarians support relaxing physical distancing rules for healthy people <70 years

97%Calgarians support ensuring that governments release all data associated with COVID-19 impacts

79% Calgarians support strict fines or criminal penalties for non-compliance with physical distancing guidelines or COVID-19 bylaws

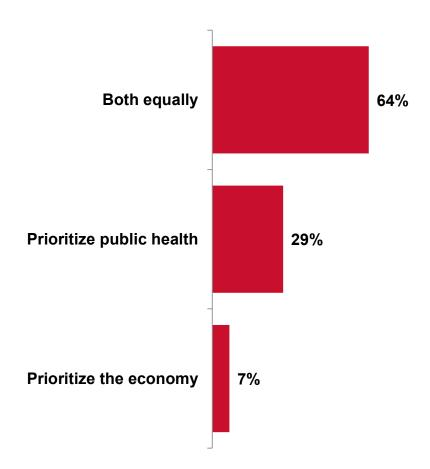
72% Calgarians support forcing all non-essential business to close

65% Calgarians support closing all public spaces, including parks, trails and playgrounds

Source: City of Calgary Municipal COVID-19 Study – April 2020; 2020 Citizen Perspectives COVID-19 Snapshot #2



Health vs. Economy



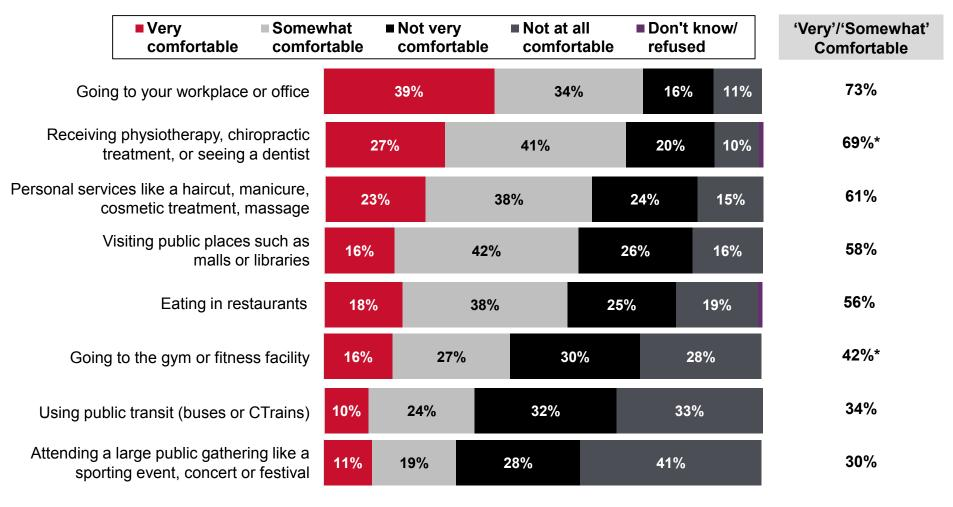
Government decision-makers have to balance the importance of public health and the economy when deciding how to re-open the economy. Do you think the priority should be public health, the economy, or both equally?

Base: All respondents (n=400)

Source: 2020 Citizen Perspectives COVID-19 Snapshot #2



Comfort Level with Personal Activities



Once restrictions are lifted but before there is a COVID-19 vaccine, how comfortable will you be doing the following activities?

Base: All respondents to whom each is applicable (Bases vary)

Source: 2020 Citizen Perspectives COVID-19 Snapshot #2

*Rounding



Thank you