Mid-Cycle Adjustments to 2023-2026 Service Plans and Budgets C2024-1097

Lisa Poole

November 18, 2014

The Asks

- Deliver a back-to-basics budget
- Eliminate spending on the "nice-to-haves"
- Increase spending on the "need-to-haves"
- Focus on affordability and the reliability/maintenance of critical infrastructure

Stand Up for Affordability

Year	<i>Median Residential Municipal Property Tax</i>	% Increase from Prior Year	<i>Cumulative Increase %</i>	Inflation	<i>Cumulative Inflation Since 2016</i>	Amount In Excess of inflation
2024	\$2,564	6.7%	44.0%	2.1%	25.1%	18.9%
2023	\$2,404	5.6%	35.0%	3.8%	22.5%	12.5%
2022	\$2,277	6.1%	27.9%	7.2%	18.0%	9.9%
2021	\$2,147	-1.3%	20.6%	3.2%	10.1%	10.5%
2020	\$2,175	8.7%	22.2%	1.1%	6.7%	15.5%
2019	\$2,000	6.8%	12.3%	1.4%	5.5%	6.8%
2018	\$1,873	2.7%	5.2%	2.4%	4.0%	1.2%
2017	\$1,823	2.4%	2.4%	1.6%	1.6%	0.8%
2016	\$1,780			1.0%		

Adjust spending so the cumulative increase of the median residential property tax bill, post 2016, is not greater than inflation by 2029.

Stop Unproductive Work on the Calgary Plan and the Implementation of Blanket Rezoning

Calgarians have delivered a loud and unambiguous message of widespread opposition to blanket rezoning.

Stop characterizing this opposition as NIMBYism. Calgarians support thoughtful, well-planned redevelopment and appropriate densification.

Calgarians strongly oppose the thoughtless one-size-fits-all approach of blanket zoning and believe it will result in corresponding higher costs for poorly planned infrastructure additions which does not optimally deploy finite capital resources and negatively impacts quality of life.

Let a new City Council take up blanket rezoning and the Calgary Plan only IF they have a clear mandate from Calgarians in the next municipal election.



What is Calgary's water loss in 2023?

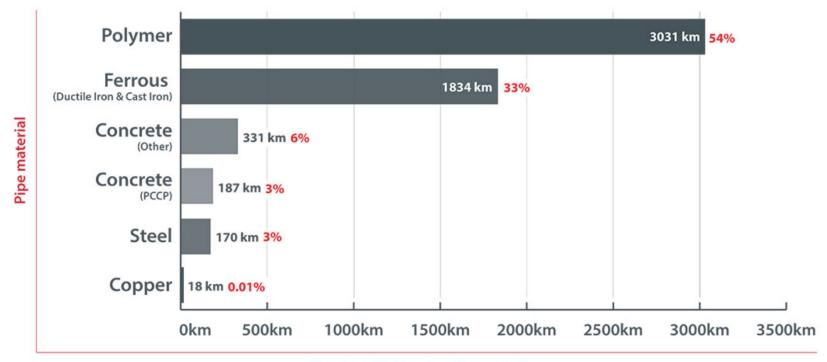
115 million litres of water lost each day: equivalent to 46 Olympic swimming pools per day.

Refocus on "need-tohaves" like funding the Accelerated Water Loss Program including:

- Advanced technology to support leak detection.
- Expansion of the leak detection program
- Accelerate Asset Management Practices

Water Pipe Composition

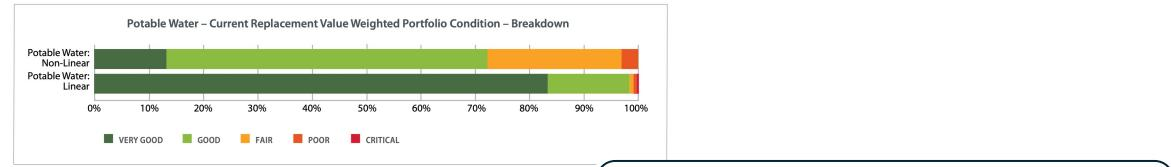
What are Calgary's pipes made of?



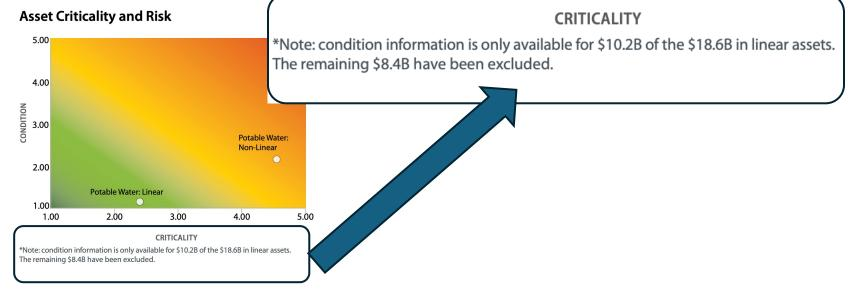
Number of kilometres in our system

Water Pipe Condition

These assets are further broken down by subsystem



The overall condition of the asset class is in Very Good to Good condition with approximately 1.5 per cent in Poor to Critical condition. Although this is a small percentage, this is one of The City's larger service lines translating the 1.4 per cent to a Current Replacement Value of \$223.3M. An additional \$1.45B is in Fair condition and long-term planning and asset monitoring is needed as the infrastructure deteriorates over time.



2022-corporate-asset-management-plan.pdf

Questions for Administration about the budget: • How much money could be saved by not updating the MDP or implementing blanket zoning?

• How many leaks were detected by the pilots referred to in the Managing Water Loss website?

• How many leaks were repaired as a result of the leaks detected by the pilots?

• How much water loss reduction was achieved by the proactive repair of those leaks?

• How much funding is included in the plan for acoustic sensor deployment and monitoring?

• How much funding is included to repair leaks detected by acoustic monitoring?

• How much of a reduction in water loss does Administration expect that to achieve?