

C2020-1015 Fall 2020 Research Results Council Presentation Special Meeting of Council 2020 November 09



ISC: Unrestricted

Fall 2020 Research Results - Council Presentation



2020 Fall Quality of Life and Citizen Satisfaction Survey

• This survey is an important tool in understanding citizens' overall perceptions of, and satisfaction with, The City of Calgary. Topics include: Quality of life in Calgary, top issues facing the city, City programs and services, value of taxes, City reputation and City performance.

Calgary Attitudes & Outlook Survey

 Given interest expressed by Council regarding the views of young Calgarians, this survey was undertaken with a boosted sample of young adults. Topics include: Attitudes, beliefs and opinions of Calgarians regarding quality of life, the environment, diversity and inclusion, relocation likelihood, vision for Calgary's future, lifestyle and community involvement, communication, technology, and City reputation and performance.

COVID-19 Snapshot #6

 Since the onset of the COVID-19 pandemic, The City has been running recurrent surveys about the impacts of the COVID-19 pandemic on Calgarians to help inform the pandemic response.

Service Investment Survey

• This survey was conducted in order to provide insights on citizens' opinions about service investment through a trade-off analysis.



2020 Research Methodology

2020 Fall Quality of Life and Citizen Satisfaction Survey

• Telephone survey n=2,500

Calgary

- August 17 September 6, 2020
- Topics include: Quality of life in Calgary, top issues facing the city, satisfaction levels with a range of city services, value of taxes, City reputation and performance.

Calgary Attitudes & Outlook Survey

- Online survey n=769 (369 aged 18-24, 400 aged 25+)
- August 20 September 8, 2020
- Topics include: Attitudes, beliefs and opinions of Calgarians regarding quality of life, the environment, diversity and inclusion, relocation likelihood, vision for Calgary's future, lifestyle and community involvement, communication preferences, technology, and City reputation and performance.

COVID-19 Snapshot #6 Survey

- Telephone survey n=500
- September 28 October 8, 2020
- Topics include: Opinions, beliefs and concerns about the COVID-19 pandemic.

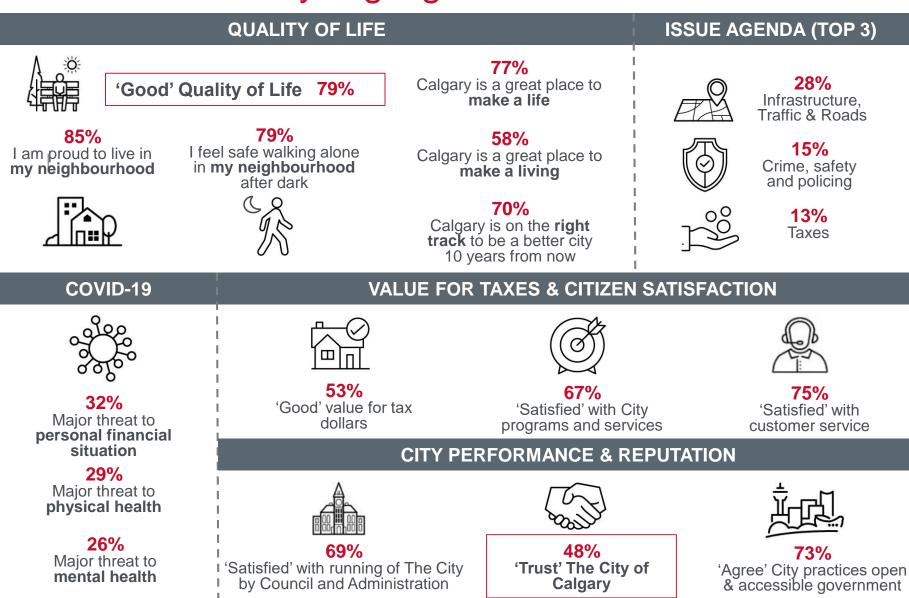
Service Investment Survey

- Telephone survey n=501
- July 13 22, 2020
- Topics include: Investment priorities of citizens, quality of life and value for taxes.



Fall 2020 Citizen Satisfaction Survey Highlights

C2020-1015 ATTACHMENT 2





2020 Quality of Life Snapshot

		/			
	79%			72% ↓	
'Good' overall quality of life in the city of Calgary today		12	"The City of Calgary municipal government fosters a city that is inclusive and accepting of all"		
			<u>Ca</u>	Igary Attitudes & Outlook Survey	
87%	Feel that, overall, Calgary is safe		80%	Agree "I feel a sense of belonging in my own neighbourhood"	
79%↓	Feel safe walking alone in their neighbourhood after dark		73%	Agree "People in Calgary are friendly and inclusive of all people"	
33%	Feel crime in their neighbourhood has increased in the past three years	8	72%	Agree "People in Calgary feel accepted regardless of their background, identity or lifestyle"	
	Statistically higher than prior wave Statistically lower than prior wave		69%	Agree "Calgary needs to address racism and discrimination"	

Source: Fall 2020 Citizen Satisfaction Survey | Calgary Attitudes & Outlook Survey

C2020-1015

C2020-1015 ATTACHMENT 2



Attitudes & Outlook Survey – Notable Findings

			Aged 18-24	Aged 25+
		Rate the overall quality of life in Calgary as 'good'	93%个	84%
	Quality of Life	Agree that "Calgary is a great place to make a living"	75%个	63%
		Agree that "Calgary is moving in the right direction to ensure a high quality of life for future generations"	70%个	57%
	Quality of Life Performance Measures	Calgary's Performance: Environmental friendliness	65%√	81%
		Calgary's Performance: Transit	61%√	70%
		Calgary's Performance: Employment opportunities	54%个	43%
DØ	Environmental	Agree with the statement "I think we need to act now to address climate change"	89%个	73%
AP	Perceptions	Feel concerned about climate change	86%个	69%
-, Ċ	Diversity & Inclusion	Say that "Calgary needs to address racism and discrimination"	82%个	68%
	Vision for the Future	Agree that "Calgary is on the right track to be a better city 10 years from now"	80%个	63%
		Initiative to Make Calgary a Vibrant Place to Live: Economy	12%√	19%
$\dot{\mathbf{T}}_{\mathbf{r}}$	Making Calgary a Vibrant Place to <u>Live</u> <u>or Work</u>	Initiative to Make Calgary a Vibrant Place to Live: Transit	16%个	11%
		Initiative to Make Calgary a Vibrant Place to Live: Arts & Culture	17%个	5%
		Initiative to Make Calgary a Vibrant Place to Work: Employment/ Career opportunities	33%个	26%
رىم	Attitudes Towards and	Agree that "It should be primarily government, not the private sector, that is concerned with solving society's social problems"	52%个	35%
	Perceptions about the Government	Trust The City of Calgary	60%个	49%
		Satisfied with The City of Calgary (including Council and Administration) performance	72%个	56%

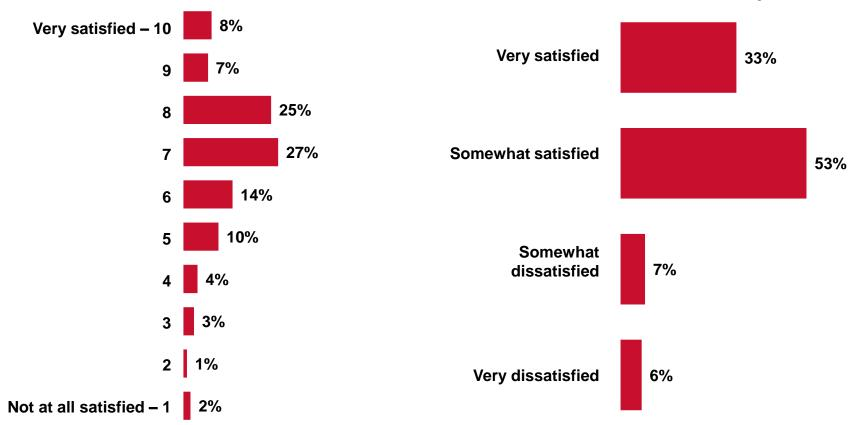
\uparrow Statistically higher than adults aged 25 or older \checkmark Statistically lower than adults aged 25 or older

Source: Calgary Attitudes & Outlook Survey

Satisfaction with The City

Overall Satisfaction with City Programs & Services

Satisfaction with the City's COVID-19 Response



On a scale from "1" to "10" where "1" represents "not at all satisfied" and "10" represents "very satisfied," how satisfied are you with the overall level and quality of services and programs provided by The City of Calgary?

Base: Valid respondents (n=2,487) Source: Fall 2020 Citizen Satisfaction Survey Overall, how satisfied are you with The City's COVID-19 response? Base: All respondents Source: COVID-19 Snapshot #6 Survey

Calgary

Notable Service Perception Changes

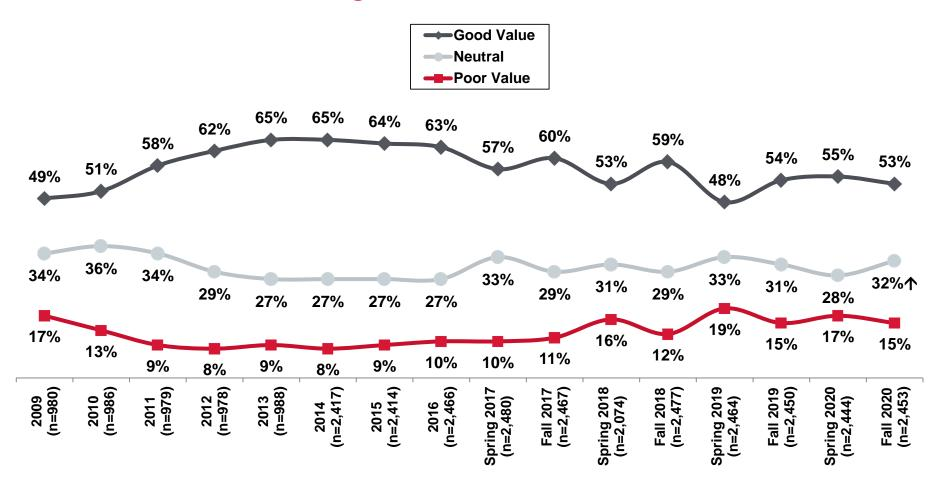
Ē	Emergency Services				Transportation Services			
	89% ↓				81% ↑	_		
	Satisfied with the Calgary Police Service				flow management			
Change in Satisfaction	<u>Service</u>	<u>Change in</u> <u>'Invest More'</u>	7	<u>Change in</u> Satisfaction	<u>Service</u>	<u>Change in</u> <u>'Invest More'</u>		
+1%	Calgary Fire Department	-11%		+12%	Traffic flow management	-11%		
-2%	9-1-1	-1%		+6%	Transportation planning	-10%		
-2%	Disaster planning and response	+9%		+5%	Calgary Transit	-7%		
-3%	Calgary Police Service	-13%		-6%	Road maintenance including pothole repairs	+4%		

Source: Fall 2020 Citizen Satisfaction Survey

Calgary

C2020-1015

Tracking Perceived Value of Taxes



Your property tax dollars are divided between The City and the Province. In Calgary, approximately two-thirds of your residential property tax payment goes to The City to fund municipal services. Considering the services provided by The City, please rate the value you feel you receive from your municipal property tax dollars using a scale of 1 to 10 where "1" represents "very poor value" and "10" represents "very good value".

Base: Valid respondents Source: Fall 2020 Citizen Satisfaction Survey

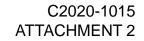
Calgary

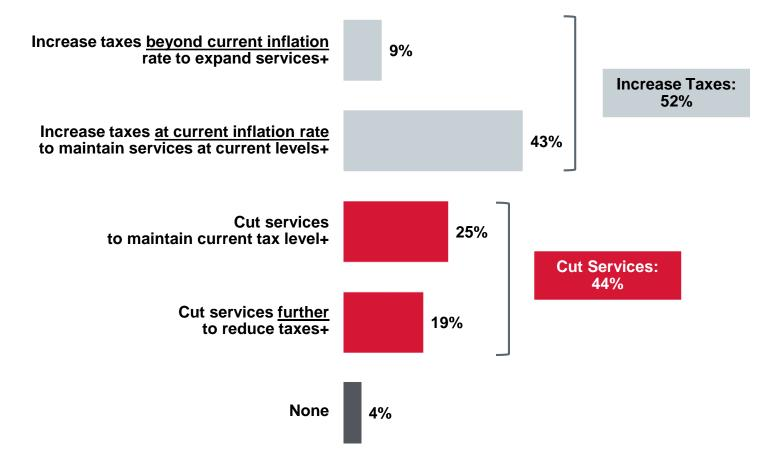
↑Statistically higher than Spring 2020
↓Statistically lower than Spring 2020

ISC: Unrestricted

C2020-1015

Balancing Taxation and Service Delivery Levels



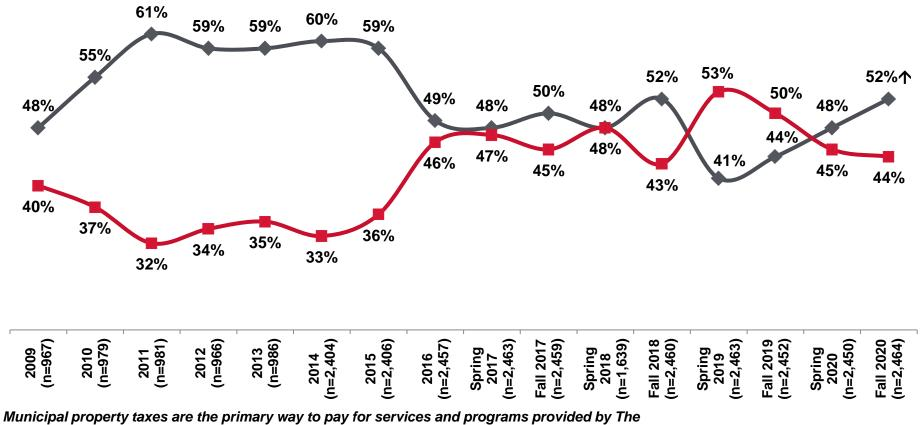


Municipal property taxes are the primary way to pay for services and programs provided by The City of Calgary. Due to the increased cost of maintaining current service levels and infrastructure, The City must balance taxation and service delivery levels. To deal with this situation, which of the following four options would you most like The City to pursue? Base: Valid respondents (n=2,464) I +Slight wording changes in Fall 2020 Source: Fall 2020 Citizen Satisfaction Survey

Calgary

Balancing Taxation and Service Delivery Levels

Increase taxes at/beyond current inflation rate to maintain or expand services+
 Cut services to maintain/further reduce current tax levels+



City of Calgary. Due to the increased cost of maintaining current service levels and infrastructure,

The City must balance taxation and service delivery levels. To deal with this situation, which of

the following four options would you most like The City to pursue?

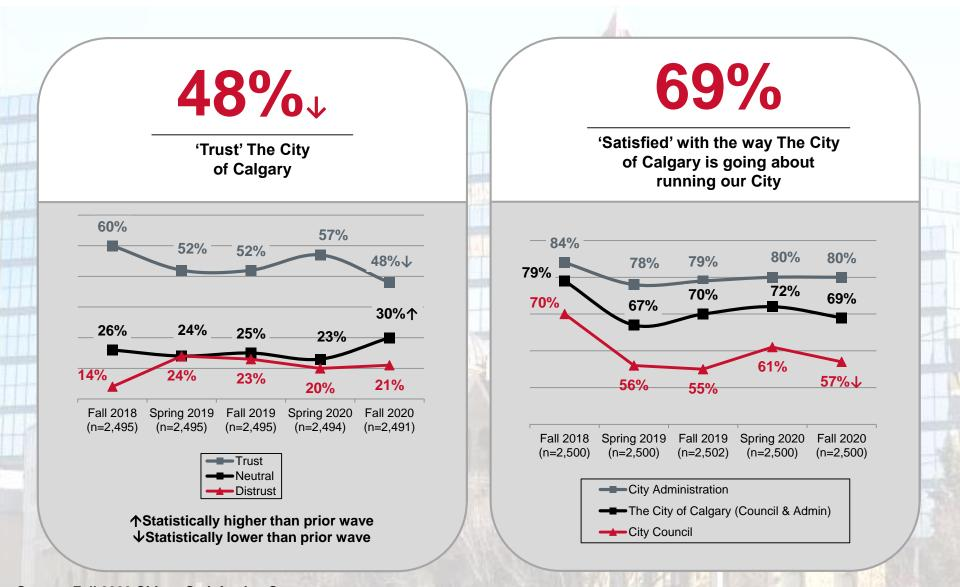
Base: Valid respondents 1 +Slight wording changes in Fall 2020 Source: Fall 2020 Citizen Satisfaction Survey ↑Statistically higher than Spring 2020
↓Statistically lower than Spring 2020

Calgary

C2020-1015



2020 Trust & Reputation Snapshot



Source: Fall 2020 Citizen Satisfaction Survey

C2020-1015